

Dear Family:

The concept in Unit 5 of Fundations[®] is one that your child should grasp quickly.

The sounds of the letters **m** and **n** come through the nose and because of this, the short vowel sound of **a** is somewhat distorted. Therefore, I teach the children that **/am/** as in **ham** and **/an/** as in **fan** are **glued** together because it is difficult to separate the **a** from the **m** or **n**.

A word such as **ham** with the glued sound of **/am**/ will be tapped this way: **/h**/ touching index finger to thumb; then the **/am**/ touching middle finger and ring finger (glued together) to the thumb.

/h/ (one tap) /am/ (one tap with two fingers)

Make sure your child knows the letters, keyword, and sound for **am** and **an**.

Say the letters **a** - **m**, then the keyword **ham**, then the sound /**am**/.

Say the letters **a** - **n**, then the keyword **fan**, then the sound /**an**/.

The **all** sound from Unit 4 is also "glued" together. Be sure to keep the pictures for these sounds with all of the other Keyword Pictures.

Sincerely,



©2002, 2012 Wilson Language Training Corporation. All Rights Reserved. Permission to photocopy granted. Limited permission to copy/transmit directly to students during extended school closures. 3-19-20



Fundations® Glued Sounds

an




ball





fan



Add this page to your child's notebook of sounds.

©2002, 2012 Wilson Language Training Corporation. All Rights Reserved. Permission to photocopy granted. Limited permission to copy/transmit directly to students during extended school closures. 3-19-20





Review the *glued sounds*, /am/ (as in ham) and /an/ (as in fan), with your child during the next week.

Follow These 4 Steps:

- **1.** Dictate the word and have your child echo the word.
- Have your child tap out the sounds. Remember, /am/ and /an/ are "glued" sounds so they get one tap by

touching middle finger and ring finger to the thumb. Do not tap trick words (in bold).

- **3.** Have your child tell you the letters that go with those sounds.
- **4.** Have your child write the letters. It is helpful if you say the letters as your child writes them.

WEEK 1							
Dictate the words and sentence to your child following the 4 steps listed above.							
On Monday Dictate	Review Words	\rightarrow	ball	fox	quill		
On Tuesday Dictate	Current Words	\rightarrow	ham	jam	can		
On Wednesday Dictate	Trick Words	\rightarrow	from	does	have		
On Thursday Dictate	Sentence	\rightarrow	Mom will shop for ham and jam.				

Note

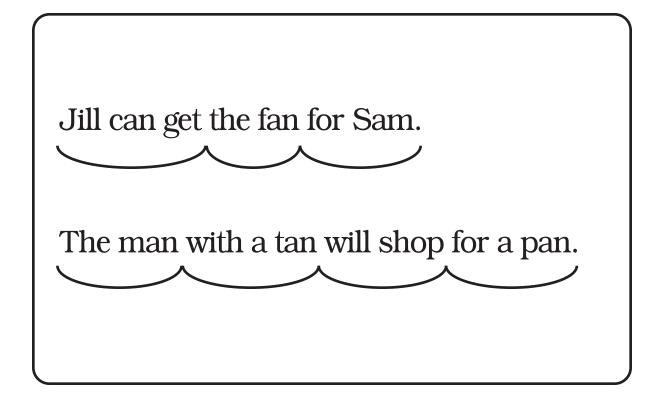
Your child might be able to read the following book with your help:

Green Eggs and Ham, by Dr. Seuss; Random House, 1960.





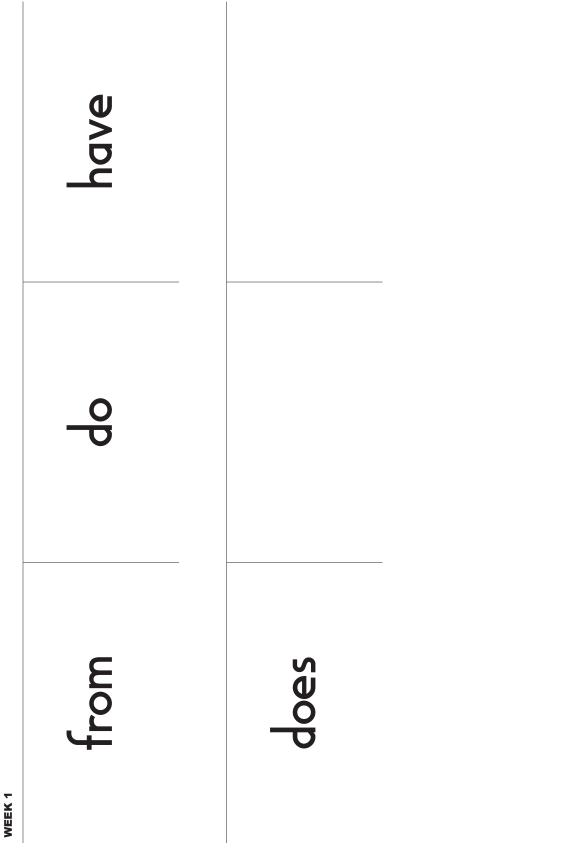
- **1.** Have your child *read* the sentences, scooping them into phrases.
- **2.** Have your child *underline* the consonant digraphs.
- **3.** Have your child draw a **box** around the glued sounds.



Answer Key

- **2.** Underline **sh** in **shop**, **th** in **the**, and **th** in **with**.
- **3.** Put a box around **an** in **can**, **an** in **fan**, **an** in **and**, **am** in **Sam**, **an** in **man**, **an** in **tan**, and **an** in **pan**.





©2002, 2012 Wilson Language Training Corporation. All Rights Reserved. Permission to photocopy granted. Limited permission to copy/transmit directly to students during extended school closures. 3-19-20



Writing Grid for Word and Sentence Homework

Review Words		
¢گ		
3 WWMM/ 1	2	Finnan
		CS
A		
~~~~~~~~~~~~~~~~~~~~~~~~~~~~~~~~~~~~~~		
WMM_ <u>3</u>		- Rannan
Current Words		
<u> </u>		
UMMUN_1	2	
<u></u>		
<u>ۍ</u>	Trick Words	
<u>~</u>		
	1	2
<u></u>		
<u>م</u>		
≫		
ων _{νιν_2} _2	3	
59		
Sentence		
≽		
_		
<u> </u>		
۰		
~~		
150-		Us
WMM A		A MAUNE

FUNDATIONS® LEVEL 1 HOME SUPPORT PACK PAGE 50

©2002, 2012 Wilson Language Training Corporation. All Rights Reserved. Permission to photocopy granted. Limited permission to copy/transmit directly to students during extended school closures. 3-19-20